

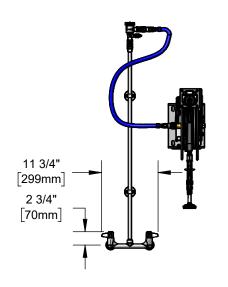
# 5HR-232-01WE1

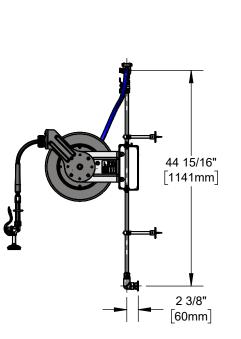
# Open Epoxy Coated Steel Hose Reel

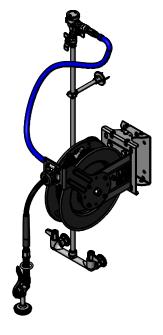
## Architect/Engineering Specifications:

8" wall mount mixing faucet with polished chrome plated brass body, ceramic catridges, lever handles, in-line check valves, 1/2" NPT female inlets, 40" riser, wall brackets, continuous pressure vacuum breaker, 36" flexible water hose with stainless steel quick disconnect, open epoxy coated coated steel hose reel with 3/8" x 35' hose, high flow spray valve, universal stainless steel wall mount swing bracket with reel-to-bracket mounting hardware and adjustable hose bumper. Certifed to ASSE 1056.

Job Name	
Model Specified	Quantity
Variations Specified	
Date	







#### Features & Benefits:

- All-in-one system with exposed piping and accessories
- 8" wall mount mixing faucet w/ polished chrome plated brass body
- Quarter-turn ceramic cartridges
- equip lever handles w/ color coded indexes
- 1/2" NPT female inlets with Ø 2" flanges
- In-line check valves
- 40" riser
- (2) 3/8" wall brackets
- Continuous pressure vacuum breaker
- 36" flexible water hose connector with stainless steel quick disconnect
- Open epoxy coated steel hose reel w/ adjustable hose bumper
- Black high flow spray valve
- 3/8" x 35' hose
- Ratcheting system holds the length of hose until a slight tug to retract automatically
  EasyInstall 100° universal stainless steel wall mount swing
- EasyInstall 100° universal stainless steel wall mount swing bracket designed for one person installation with reel-tobracket mounting hardware
   Material: Polished chrome plated brass faucet body, riser
- Material: Polished chrome plated brass faucet body, riser and spray valve body, chrome plated handles, control valve, and vacuum breaker,epoxy coated steel open reel and wall bracket

### Product Compliance:

- NSF 61 Exempt (Non-Potable)
- 2019 DOE PRSV Non-Compliant
- ASSE 1056 (VB)

Warranty: One Year (Limited)

# Performance Data:

- Pressure: 20 125 psi [1.38 8.62 bar]
- Temperature: 40°F 140°F [4.44°C 60°C]
- Flow Rate: 2.27 GPM [8.59 L/min] @ 60 psi [4.14 bar]



