Swivel/Rigid Sink and Pantry Faucets

S-0300-CR

EVERSTEEL

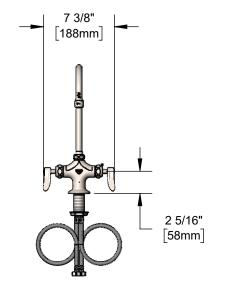
Double Pantry Faucet

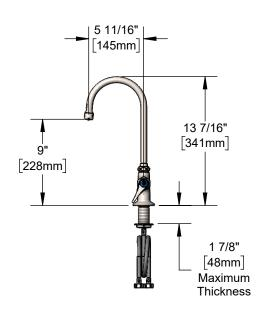
TAG:

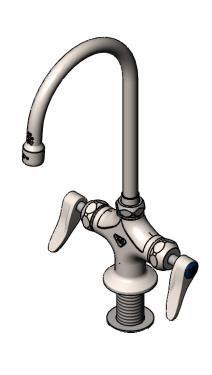
Architect/Engineering Specifications:

Single hole stainless steel deck mount mixing faucet, stainless steel 5 3/4" swivel/rigid gooseneck with stream regulator outlet, stainless steel ceramic cartridges with check valves, stainless steel lever handles and 18" flexible stainless steel supply hoses with G1/2 connections. Certified to ASME A112.18.1 / CSA B125.1, NSF 61-Section 9 and NSF 372. Meets ADA ANSI/ICC A117.1 requirements.

Job Name Model Specified Quantity Variations Specified Date







Features & Benefits:

- All stainless steel construction with brushed finish
- Single hole deck mount mixing faucet w/ stainless steel body
- Stainless steel 5 3/4" swivel/rigid gooseneck. Converts to rigid with included lock washer
- Stainless steel stream regulator outlet, Series 1
- Stainless steel quarter-turn Cerama cartridges with check valves to prevent cross flow of water
- Stainless steel lever handles w/ color coded indexes
- 18" flexible stainless steel supply hoses w/ G1/2 female swivel connections (compatible w/ 1/2" NPSM threads)
- Material: Stainless steel body, tubular spout, cartridges and handles

Product Compliance:

- ASME A112.18.1 / CSA B125.1
- NSF 61 Section 9
- NSF 372 (Low Lead Content)
- ANSI A117.1 (ADA)

Warranty: Lifetime (Limited)

Performance Data:



- Pressure: 20 125 psi [1.38 8.62 bar]
- Temperature: 40°F 140°F [4.44°C 60°C]
- Flow Rate: 8.67 GPM [32.82 L/min] @ 60 psi [4.14 bar]

Stainless Steel **T&S Swing Nozzles**

- □ S059X 6" Swing Nozzle
- □ S060X 8" Swing Nozzle □ S062X 12" Swing Nozzle

Stainless Steel T&S Swivel Goosenecks (D x K)

□ S133X 5 11/16" x 6 1/4" Swivel Gooseneck (Standard)









